

Austin Peay State University

https://www.apsu.edu/education/

Provider TypeProgram Types OfferedAddressPublicBaccalaureate601 College StOccupationalClarksville, TN

Post-Baccalaureate

Overall Performance

Meets Expectations

What is this metric?

This is a measure of an EPP's overall performance accross the three scored domains in the Report Card: Candidate Profile, Employment, and Provider Impact.

Employment

The Employment domain evaluates a provider's performance in preparing educators to begin and remain teaching in Tennessee public schools.

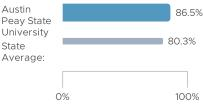
Performance

Exceeds Expectations

What does this mean?

"Does Not Meet Expectations" means the provider received less than 50% of possible points. "Meets Expectations" means the provider received 50-74.9% of possible points. "Exceeds Expectations" means the provider received 75% or more of possible points.

Rate of First-Year Employment in Tennessee Public Schools




N-Size: 453

What is this metric?

This metric reports the percentage of cohort members who were employed in Tennessee public schools within one year of completing their preparation program or within one year of enrolling in a job-embedded program.

This metric is unscored

Second Year Retention Rate



State Average: 93.6

N-Size: 283

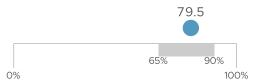
What is this metric?

This metric reports the percentage of first-year employed cohort members who remain teaching in Tennessee public schools for a second year.

What does this mean?

The score of **93.6** earned this EPP **7.78** out of **9** points possible.

Third Year Retention Rate



State Average: 78.8

N-Size: 132

What is this metric?

This metric reports the percentage of first-year employed cohort members who remain teaching in Tennessee public schools for three years.

What does this mean?

The score of **79.5** earned this EPP **3.49** out of **6** points possible.